

COLOR:

PROFESSIONALS FOR PLANNING PURPOSES ONLY. THIS DRAWING MAY NOT BE USED FOR CONSTRUCTION.

APPROVED BY THE PRODUCT MANUFACTURER TO BE CONSIDERED ACCURATE.

5. ALL INFORMATION CONTAINED HERE WAS CURRENT AT THE TIME OF DEVELOPMENT BUT MUST BE REVIEWED AND

Cantilever Gate


PROPRIETARY AND CONFIDENTIAL

THE INFORMATION CONTAINED IN THIS

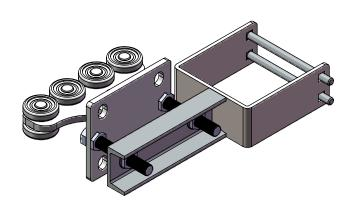
DRAWING IS THE SOLE PROPERTY OF

BASTEEL PERIMETER SYSTEMS. ANY
REPRODUCTION IN PART OR AS A WHOLE

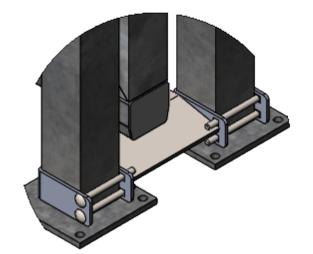
SUPPORT ROLLER



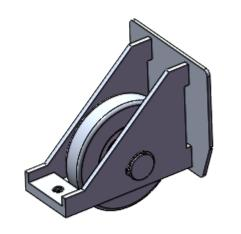
POST MOUNT SIDE PASS ROLLER



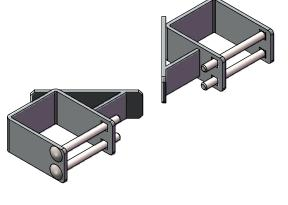
GATE RAMP




GATE ROLLER




GATE CATH

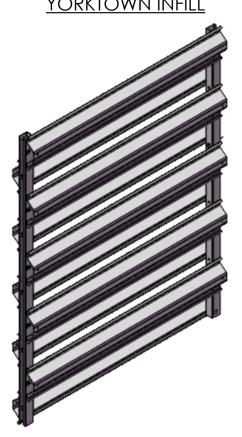


WINDSOR INFILL

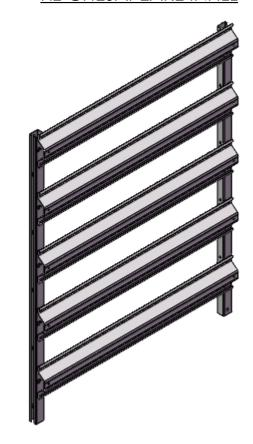





YORKTOWN INFILL

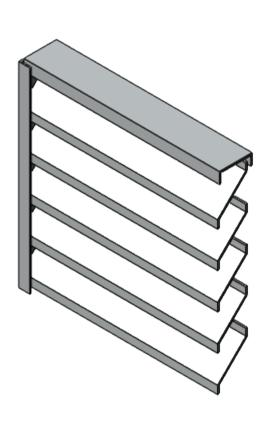


HZ CHESAPEAKE INFILL

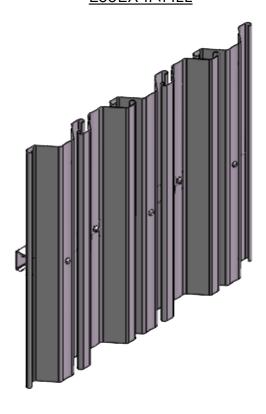




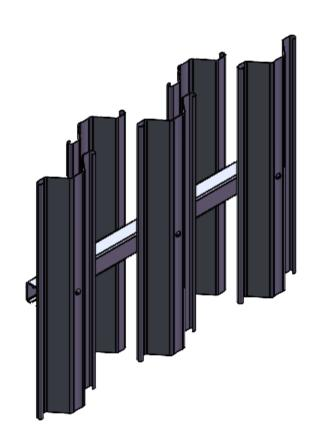
ALUMINIUM LOUVER INFILL



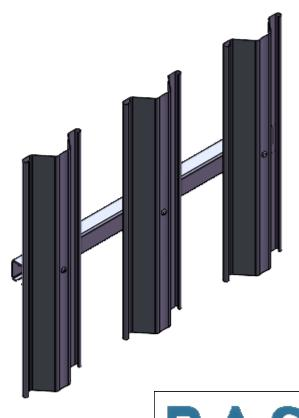
ESSEX INFILL



CAMBRIDGE INFILL



CHESAPEAKE INFILL

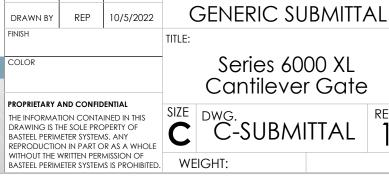


GATE NOTES: SERIES 6000 CANTILEVER

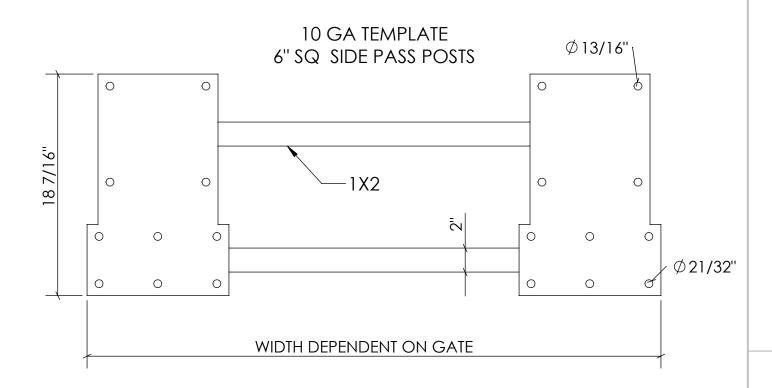
- 1. INFILL PROVIDED BY BASTEEL PERIMETER SYSTEMS SHALL BE 80,000 PSI KYNAR COATED STEEL.
- 2. POSTS AND RAILS SHALL BE 50,000 PSI STEEL COATED TO MATCH FENCE PICKETS.
- 3. DECORATIVE PICKET HARDWARE PER MANUFACTURER'S RECOMMENDATIONS.







WEIGHT:



TEMPLATE TO REMAIN IN CONCRETE FLAT SIDE UP



PO NUMBER	GENERIC SUBMITTAL
COLOR	Series 6000 XL
PROPRIETARY AND CONFIDENTIAL THE INFORMATION CONTAINED IN THIS DRAWING IS THE SOLE	Cantilever Gate
PROPERTY OF BASTEEL PERIMETER SYSTEMS. ANY REPRODUCTION IN PART OR AS A WHOLE WITHOUT THE WRITTEN PERMISSION OF BASTEEL	TEMPLATE REV.

WEIGHT: